

Assembly Instructions

STEP1 Place base on flat surface.

STEP2 Place back frame on rear.

STEP3 Insert sides

STEP 4 Insert top

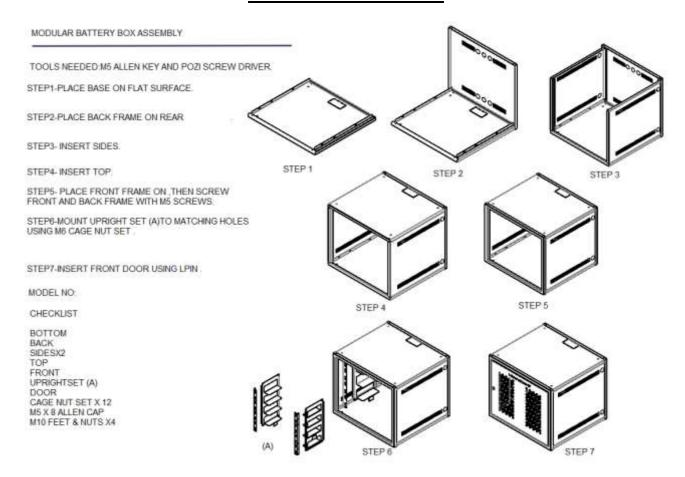
STEP5 Place front frame on,

Then screw Front and back frame with m5 screws

STEP 6 Mount upright set (A) to matching holes using m6 cage nuts set.

STEP 7 Insert front door using lpin.

Visual Instructions Below



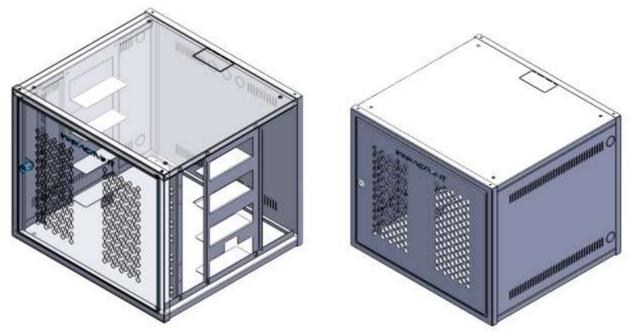
Door Design for illustrative purposes only - (See 2D design for current door designs)





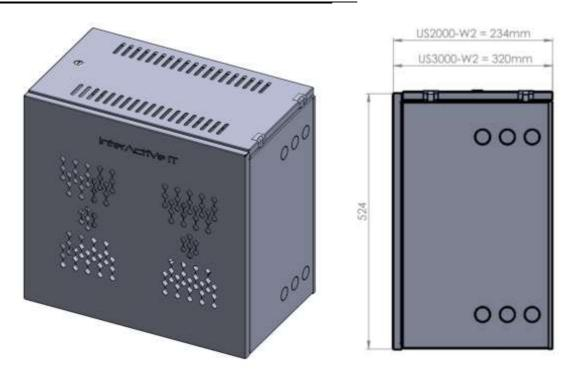


3D - Assembled - Floor Mount



Door Design for illustrative purposes only - (See 2D design for current door designs)

3D - Assembled External - Vertical Wall mount

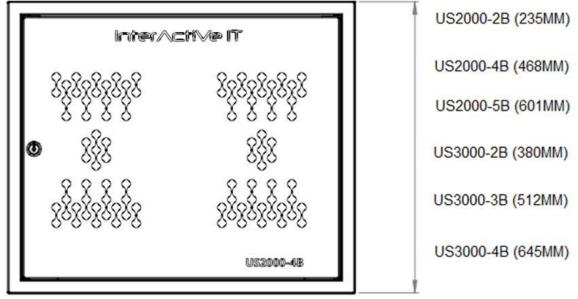








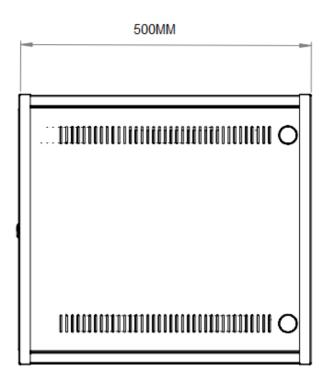
2D - Dimensions



FRONT

Design illustrative purposes only, may vary based on product & design

<u>Sides</u>










2D Door designs

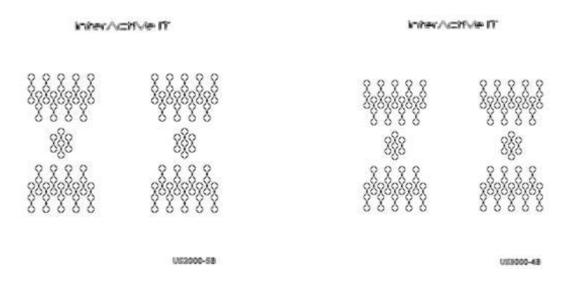
US2000-2 & US3000-2

inher/icht/e IT		inter/citive IT	
8888	8888	8888	8888
888	888	888	888
8888	8888	8888	8888
	U62000-2B		US3000-29

US2000-4 & US3000-3



Vertical Wall Mounts & US2000-5 & US3000-4









WARRANTY SERVICE

LIMITED WARRANTY

FOR ONE YEAR from the date of purchase from the supplier, this product is warranted against any defects in material or workmanship.

In the event of a warranty claim, an invoice from the supplier is required, a defective part will be replaced free of charge by the manufacturer.

If a replacement part is unavailable, the product will be replaced with one of equal value.

This warranty does not apply to a product that is damaged or altered through transportation, misuse, abuse, corrosion, accident, neglect, modification or mishandling.

Please note the cabinets have been strictly engineered as follows

US2000-W2B = 2x US2000 Pylontech Batteries (Wall Mount)

US2000-2B = 2x US2000 Pylontech Batteries

US2000-4B = 4x US2000 Pylontech Batteries

US2000-5B = 5x US2000 Pylontech Batteries

US3000-W2B = 2x US3000 Pylontech Batteries (Wall Mount)

US3000-2B = 2x US3000 Pylontech Batteries

US3000-3B = 3x US3000 Pylontech Batteries

US3000-4B = 4x US3000 Pylontech Batteries

3 cabinets stacked at most, largest cabinet at the bottom. Any damage due to over stacking will not be covered by warranty.

Please send any warranty queries together with a copy of your invoice to

<u>sales@interactiveit.co.za</u> <u>www.interactiveit.co.za</u>

